US Immigration – The Basics

Alyson Ball Alysonhoweball@gmail.com

NOTE: This presentation is constantly changing to reflect updates and corrections. Please do not distribute, copy or post this presentation without permission from the author, above.

Agenda

- 1. The Heart of the Matter Visitors/Citizens
- 2. A Closer Look at DHS and DOJ
- 3. A Word about Unauthorized Residents
- 4. Virginia Immigration Overview
- 5. What can you do now?

The Heart of the Matter on Immigration

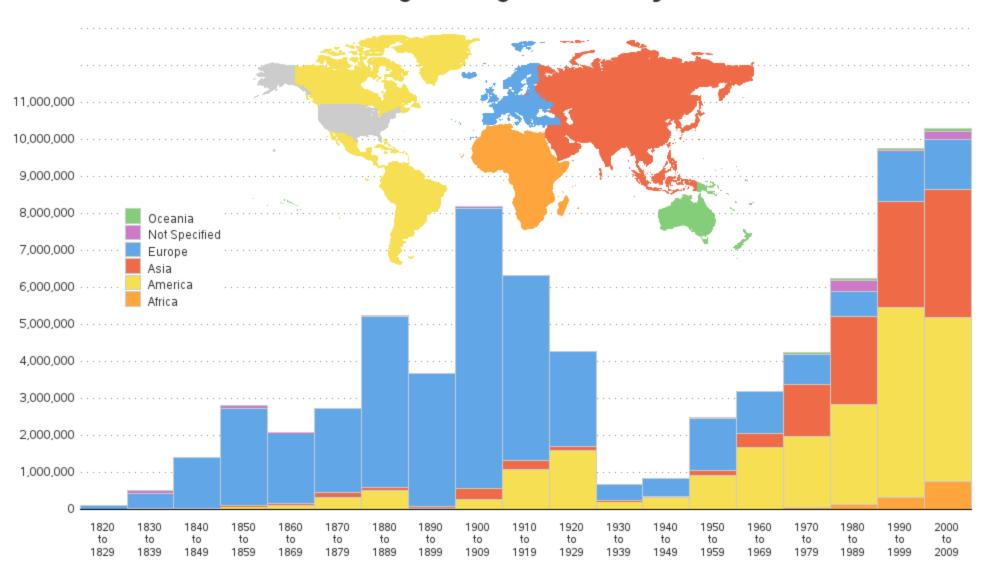
Who can come to the US?

- 1882 Chinese Exclusion Act (barring Chinese laborers) (1875 Page Act no Chinese women)
- 1917 Immigration Act Literacy Test, Barred people from Asia (Turkey Indonesia)
- Immigration Act of 1924 National Origins Quota (% of population) Visas required to enter the country
- 1965 INA Hart-Celler Family Pref. and Skills, Caps on Countries, Broadens Geography, Temp. Visas

Who is (can become) a US citizen?

- Naturalization Act of 1790 "Free white persons" with 2 years residency
- Naturalization Law of 1802 All immigrants can become citizens "Report and Register" 5 year wait
- 1848/54 Mexicans can opt to become US citizens (Treaty of Guadalupe Hidalgo and Gadsden Purchase)
- 1868 14th Amendment "all persons born or naturalized in the US......are citizens" (African Americans)
 - "jus soli" (right of the soil) not "jus sangunis" (right of blood)
- 1924 Native Americans born in the United States are citizens

US Legal Immigration History



Today: US Issues Millions of Visas Each Year

(L = Law, X = Executive Order, * = legal annual cap)

TEMPORARY VISITORS

Approx. 9 million per year

- (L)Travel/Business Visas=7 million
- (L)Student/Exch. Visas = 800K
- (L) Spec Worker Visas = 180K*
 - H1B, H2A, H2B
- (L,X)Temp. Protected Status=300K
- (X) DACA = 700K

PATHS TO CITIZENSHIP

Approx. 700-750,000 per year

- (L) Family = $460K^*$
- (L) EB Work Permits = 140K*
- (L) Diversity (Lottery) = 50K*
- (L,X) Refugee = $30K^*$ (2019)
- (L)Special Immigrant Visas = 16K
- (L) Asylees = 20-30K

Department of Homeland Security (\$44B – 2018) (These 3 areas were formerly INS in DOJ, 2003)

CBP = Customs and Border Protection (\$16.7B - 2018)

US Ports of Entry (ex. Incoming Int'l Flights, Nogales AZ/MX) Inspect Visitors, Returning Americans, Cargo

Includes **Border Patrol** = Border Agents between ports of entry

ICE = Immigration and Customs Enforcement (\$8.8B - 2018)

Operates across the US, manages detention centers Includes ERO = Enforcement and Removal Operations 20,000 employees, 400 offices

USCIS = Naturalization of citizens (\$3.3B - 2018)

US Detention Centers ICE – ERO (Enforcement and Removal Operation) Source: Natl Immigrant Justice Center - ICE data

Hundreds of Facilities = For-profit, Federal, and Local
For-profit example: CoreCivic, 128 facilities, NYSE: CXW
71% of detainees held in privately-operated facilities
\$30 - \$169/day/inmate
Avg beds/day = 38,000 (2017), 39,300 (2018), 50,000 (current)
51% "non-criminal", "posing no threat" (Nov, 2017)

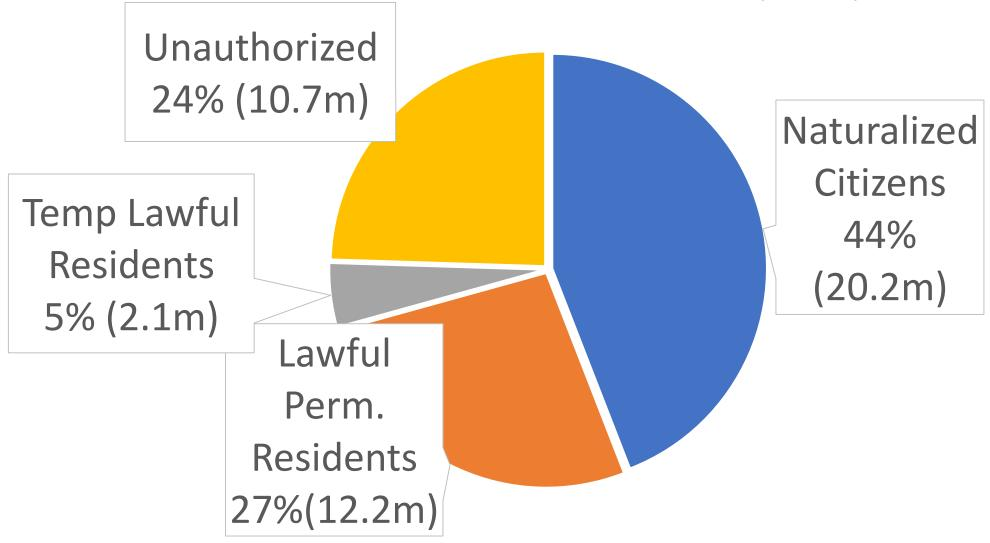
Department of Justice (\$27.7B – 2018) Immigration Courts (no separation)

Department of Justice = Immigration Courts
Decides: (1) Removable? (2) Relief from removal?
Immigration = Civil Matter, legal representation not required
Executive Office for Immigration Review (EOIR)

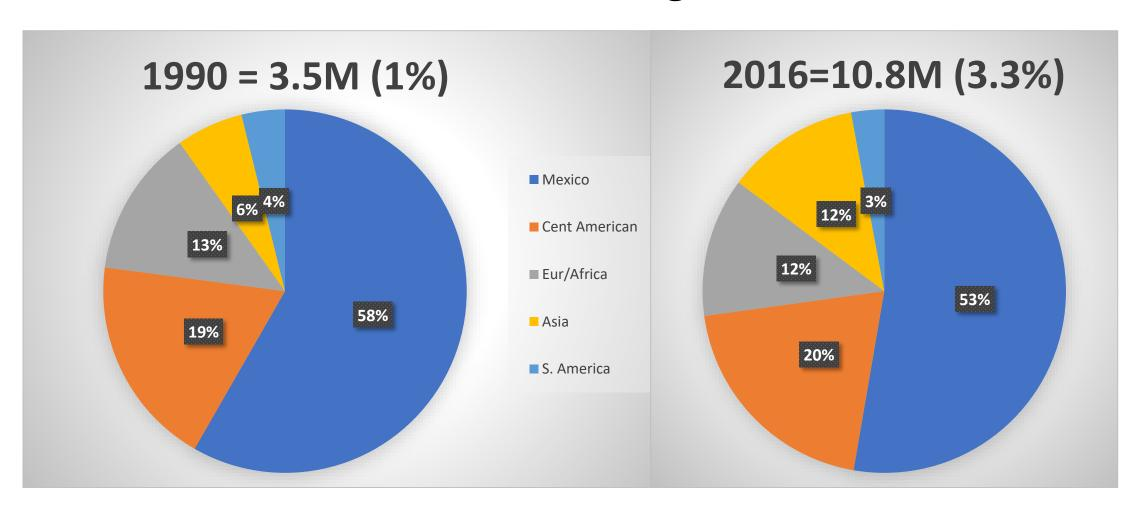
- 58 Courts, 395 Judges
- 800,000+ cases backlogged (detention, bond, waiting)
- Appeals: Board of Immigration Appeals (part of DOJ)
 Circuit Courts, Supreme Court (outside of DOJ)

45.2 million Immigrants

SOURCE: Pew Research Center (2016)



Country Origin of Unauthorized Residents Source: Center for Immigration Studies



11m Unauthorized = Border Crossers & Overstayers More Overstayers each year since 2007 Source: Center for Migration Studies

BORDER CROSSERS

VISA OVERSTAYERS

EWI = Entry w/o Inspection

58% of total 6.4 million people 42% of total

4.6 million people

Unauthorized Residents

- 2/3 have lived in the US 10 years or longer (Migration Policy Institute)
- 16 million people live in mixed-status families
 - 200,000 mixed-status marriages
 - 4.7 million US citizen children born to unauthorized parent(s)
- Recent US Immigration laws focus on unauthorized
 - 1986 (Reagan) Immigration Reform and Control Act
 - Regularization (amnesty) for 3 million unauthorized
 - Executive Action allows children of unauthorized to become citizens
 - Criminal penalties for those hiring unauthorized
 - 1996 (Clinton) Illegal Imm. Reform and Immigrant Responsibility Act
 - Unauthorized must exit US if they apply for citizenship (marriages)
 - DHS has waiver authority (environmental, native) for border barriers

Why do Central Americans/Mexicans want to come to the United States?

- (1) Income (to make money here)
 - Bracero Program (1942-64) 500,000 at peak, cancelled
- (2) Safety (to take refuge here)
 - UN 1951 Refugee Convention, 1967 Protocol
 - US INA and Refugee Act of 1980
 - Asylum: anywhere, no detention, no returning to danger

NOTE: US destabilizes (economically and politically) many Central American countries which causes northward migration. Guatemala, Honduras, El Salvador, Nicaragua, Cuba, Dominican Republic.

Recent changes in US Immigration

- Travel Ban Chad, Iran, Libya, N. Korea, Syria, Somalia, Venezuela, Yemen
- DACA Deferred Action for Childhood Arrivals undecided
- Temp. Protected Status cancelled 300,000 and 273,000 citizen children
 - El Sal (195,000) Honduras (57,000) Haitians (46,000) Nicaragua (2,000), Sudan (1,000)
 - Waiting: Syria (6K) Yemen (1K) Somalia and South Sudanese
 - On hold pending court hearings
- ICE May'18 "Zero Tolerance" policy (Criminal Charges, Detain, Deport)
- USCIS (US Citizenship and Immigration Service)
 - Citizenship/green card denial based on (potential) usage of public services (pending)
 - Closing of overseas USCIS offices

Virginia – Immigration Facts

Total Population: 8.53 million

Immigrant Population: 1,015,000 (11.9%) (US Census)

Unauthorized Residents: 275,000 (3.2%) (Migration Policy Institute)

DACA = 13,900 (47% of the eligible) have applied (2016) (Am Imm Council)

Unauthorized Residents as % of labor force: 4.7% (Construction/Farming)

Immigration Courts (# judges): Arlington (15)

Primary Detention Centers: (* = owned/operated by Imm Centers of Am)

Farmville * (690), Caroline County (224) Va. Peninsula Regional Jail (54),

Staunton (juvenile)

287 (g) agreements: local police deputized by ICE – Prince Wm County, Culpeper, Manassas Reg Adult Detention (Source: www.ice.gov)

What can you do now?

- Learn more
- Do something locally
- Support national and local organizations
- Advocate for changes you'd like to see

To see this presentation on YouTube search: Alyson Ball on Immigration Alysonhoweball@gmail.com