

Catherine McCall

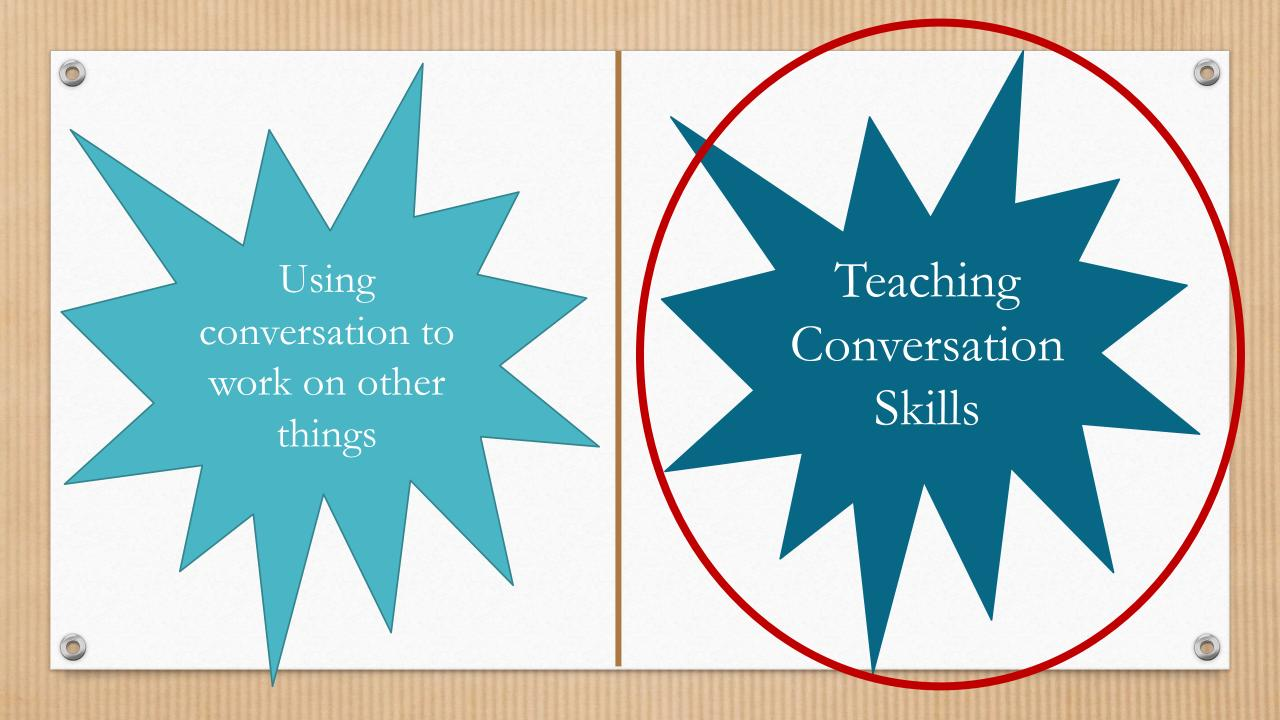
catherine@literacyforall.org

Literacy Volunteers of Charlottesville/Albemarle













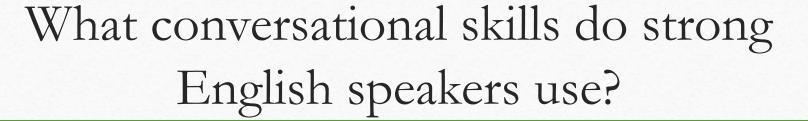
Questions we will explore

- What conversational skills do strong English speakers use?
- What learning standards can we address through conversationfocused instruction?
- How can we help our students explicitly build & practice those skills?



















Use Exclamations

Ask Follow Up Questions














Confirm understanding and ask for clarification



- Just to confirm, you said...
- To clarify, you said...
- If I understood you correctly, ...
- Did I hear you right? ...
- So, you said...is that right?









Repeat or rephrase what the other person said

"I'm going to visit my family next month." — "You're going next month?"

"My father fell last weekend." — "Oh no - he fell?"









Make polite corrections if the person misunderstands



- I am going to visit family next month.
- You're going next week?
- No not until next month.









Initiate Small Talk



- How was your weekend?
- Do you have any plans for...?
- What do you think about...?
- Have you heard...?
- How about this weather?









Introduce a topic



- Last week you mentioned...How did that go?
- I meant to ask you...
- I wanted to tell you...
- I have some news.









Use sequence & time cues



- First...then...
- What happened next?









Use body language to show interest



- Eye contact
- Facial expression
- Head position & movement
- Arm position
- Body position









Conversation Skills

- Making exclamations
- Asking follow up questions
- Introducing a topic

- Initiating small talk
- Using sequence/time cues
- Using body language
- Confirming understanding & asking for clarification
- Repeating / rephrasing what the other person said
- Making polite corrections if the person misunderstands you










What learning standards can we address through conversation-focused instruction?









- 1. Constructing Meaning
- 2. Exchanging Information
- 3. Speaking & Writing
- 4. Constructing Claims
- 5. Conducting Research
- 6. Analyzing Arguments
- 7. Adapting Language
- 8. Vocabulary
- 9. Clear Speech & Text

10.Conventions

Basic Level

2.4 Sharing simple information



Standards in Conversation-Focused Lessons

- 1. Constructing Meaning
- 2. Exchanging Information
- 3. Speaking & Writing
- 4. Constructing Claims
- 5. Conducting Research
- 6. Analyzing Arguments
- 7. Adapting Language
- 8. Vocabulary
- 9. Clear Speech & Text
- 10.Conventions

Level 2

2.9 Asking questions to gain information or to clarify understanding



Standards in Conversation-Focused Lessons

- 1. Constructing Meaning
- 2. Exchanging Information
- 3. Speaking & Writing
- 4. Constructing Claims
- 5. Conducting Research
- 6. Analyzing Arguments
- 7. Adapting Language
- 8. Vocabulary
- 9. Clear Speech & Text
- 10.Conventions

Level 4

3.3 Developing the topic with relevant details, concepts, examples and information





- 1. Constructing Meaning
- 2. Exchanging Information
- 3. Speaking & Writing
- 4. Constructing Claims
- 5. Conducting Research
- 6. Analyzing Arguments
- 7. Adapting Language
- 8. Vocabulary
- 9. Clear Speech & Text
- 10.Conventions

Level 1

4.2 Introducing a topic, experience or event



Standards in Conversation-Focused Lessons

- 1. Constructing Meaning
- 2. Exchanging Information
- 3. Speaking & Writing
- 4. Constructing Claims
- 5. Conducting Research
- 6. Analyzing Arguments
- 7. Adapting Language
- 8. Vocabulary
- 9. Clear Speech & Text
- 10.Conventions

Level 3

- 7.3 Adopting appropriate formal & informal style & tone in spoken language
- 9.3 Using a variety of transitions in speech

How can we help our students explicitly build & practice conversation skills?













Scaffolding











Question &/or Sentence Frames

Question Frames

• What are your plans for ____?

• How many _____ do you have?

Sentence Frames

• I am going to _____.

• I have ____ children.









Chronology Frames

Chronology Question Frames

• What happened next?

• What did you do after that?

Chronology Sentence Frames

- First, _____.
- Next, _____.
- Then, _____







Dialogue Scripts

Person A: I have a cold.

Person B: I am sorry. I hope you get better soon.

Person B: I have a sore shoulder.

Person A: Oh no! I hope it feels better soon.







Dialogue Scripts with Sentence Frames

Person A: I have a cold.

Person B: I am sorry. I hope you get better soon.

Person B: I have a _____

Person A: Oh no! I hope you feel better soon.

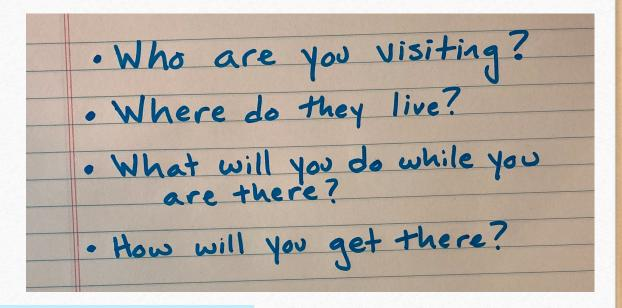






Question Queue

The student has a list of questions to choose from that they can use during a conversation with you.



You can provide the list or you and the student can create the list together









Word List

Chat Me to Everyone 10:10 AM Word List: school teacher online read subject

- You agree on a list of 5 words related to a particular topic.
- Each of you has to use those 5 words during a conversation together.









Video Conversation Examples



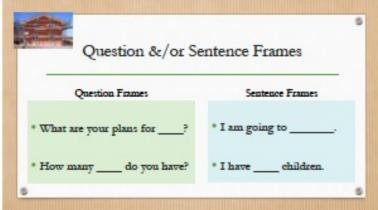



https://eduteach.es/videos/english-course/english-conversation-1.html



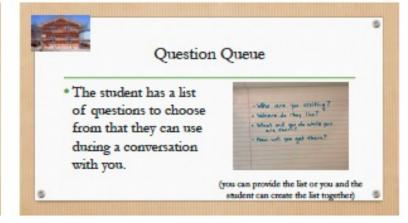
Scaffolds







1		
	Dialogue Scripts	
	Person A: I have a cold.	
	Person B: I am sorry. I hope you get better soon.	
	Person B: I have a sore shoulder.	
	Person A: Oh no! I hope it feels better soon.	







How can we help our students explicitly build & practice conversation skills?



















I do

Teacher Models We do

Teacher & Student do it together

You do

Student
Practices
with
Guidance









- Making exclamations
- Asking follow up questions
- Confirming /asking for clarification
- Repeating / Rephrasing
- Making polite corrections
- Initiating Small Talk
- Introducing a topic
- Using sequence / time cues
- Using body language







How can we help our students explicitly build & practice conversation skills?













Talking










Photo Prompt



- Student Photo from that week
- Tutor Photo from that week
- Current events photo
- Topic-specific photo (nature, food, school)

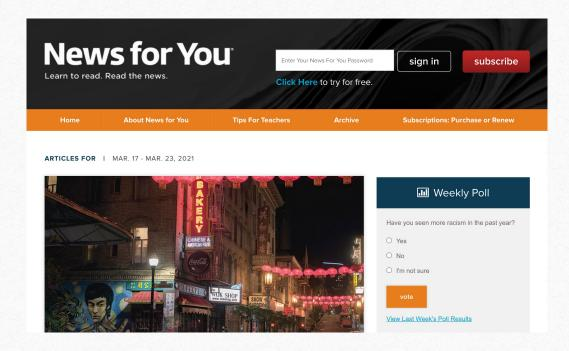








Reading Prompt











Role Play



Role Play: Doctor Call





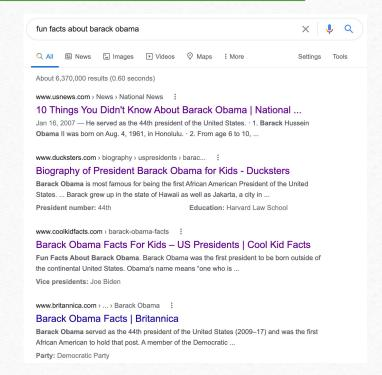






Famous Facts

- You and your student each gets a list of facts about a famous person or event (ideally, pick a logical pair and things of interest to your student)
- You have to learn about each other's topic by asking & answering questions about them.









Small Talk Topic of the Week

- Weather
- Arts/Entertainment
- Sports
- Family
- Food

- Work
- Travel
- Hobbies
- Hometown
- Holidays










Speaking & Listening Test Review



- Standards
- Ventures Resources
- Vocabulary
- Workshop Materials

Universal Tutoring Tips:

Learning Styles

- Learning Styles Behavioral characteristics and tutoring tips for three different learning styles: auditory, visual, and tactile/kinesthetic.
- Teaching to the 8 Learning Styles Verbal, Bodily, Logical, Visual, Interpersonal, Intrapersonal, Musical, and Naturalist.

Guidelines Based on Learner Levels

- English as a Second Language Learners
- Basic Literacy Learners
- ice for Beginners

Speaking & Listening Test Information - Stude its should be able to answer the questions at the level they last tested into, all those before it, and the at level up that they will hopefully test into.

Adult Education Acronym List - An ongoing list of acronyms used within the Adult Education world. While this is not all-inclusive, it does include many of the most popular ones you will hear around our office.

Digital Literacy Standards - A list of standards for essential skills created by Northstar Digital Literacy, a program of Literacy Minnesota.



answer the questions at the level they last tested into, all those before it and the next level up that they will hopefully test into. Give them enough practice so that they answer with good grammar and pronunciation. You can even have them write down some of the answers for writing practice. Level 0-1, Emergent Speaking and Listening Review

<u>Directions:</u> Practice asking your student these questions. They should be able to

- Where are you from?
- 2. What city do you live in now?
- When is your birthday?
- 4. How old are you?
- 5. Are you married or single?
- 6. How many children to you have?
- 7. How do you spell your last name?
- 8. What is the date today?
- 9. What do you like about Charlottesville? 10. What is your favorite food?

Level 2, Low Beginning Speaking and Lis

What is your address?

Level 5, High Intermediate Speaking and Listening Review 1. How long have you been in the United States?

- 2. Do you like it here? Explain.
- 3. Tell me about your last job. Why did you leave? 4. Compare housing in your country to where you've lived in
- 5. What was school like for you in your country? 6. What is your opinion on the government in your country?
- 7. What do you think about the TV shows in this country? 8. What do you think about the health care system in this country?
- Tell me about your last vacation.
- 10. What are you planning to do this weekend? Level 6, Low Advanced Speaking and Listening Review

1. How long have you been in the United States?

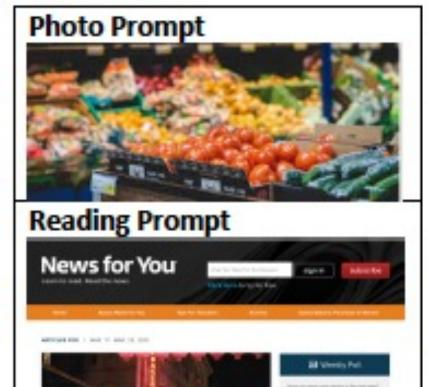
- 2. Will you go back to your country? If yes, when? 3. Tell me about a few different jobs you've had.





Talking











Small Talk Topic of the Week



Speaking & Listening Test Review Questions

need and that they are need to place into . Give them according to the they project with good or transfer and or responsibles. You call once have then would down them of the absence his actions to broad Lengt S. High Intermediate Specking and I Level 2-1. Emergent Specting and Liconomy Street, 5. More form have you bean in the Oris

1. Viterian you real

- 3. White right do you from its extent
- 3. So you the it here's Explain. 3. Tell one should your last jobs, why o 3. What byour binades? A. Compare booking to your country d. Now all you you?
 - AND STREET





- Question Frames
- Sentence Frames
- Dialogue Scripts
- Question Queue
- Word List
- Video Conversation Examples







- Photo Prompt
- Reading Prompt
- Role Play
- Famous Facts
- Small Talk Topic of the Week
- Speaking & Listening Review



